ILPTH User Guide How to Register Workshops and Enter Participant Data

Workshop Data Entry Process Overview

1. Register Workshop

Illinois Pathways to Health

by AgeOptions

- Sign into you leader/provider account to register workshop in ILPTH.
- If there are any changes (new dates, different leaders, canceled, etc.) update/edit the workshop in ILPTH.
- 2. Participants Register
 - Register participants using your own registration process (use your own sign-up forms, etc.) OR
 - Send participants a direct ILPTH workshop link to self-register (participants can also use "Find Classes" on the ILPTH website to register).
 - <u>View participants</u> in ILPTH prior to start of class to check for any new self-registered participants.
- 3. Class Starts
 - Leaders follow program specific data collection checklists to provide participants with required forms (privacy policies, liability waiver, surveys, etc.).
 - Leaders take attendance at each session.
 - Links to all workshop materials can be found on the Leader Resource ILPTH Page Password: leaders1!
- 4. After Last Class Session
 - After the last session, add participants, enter attendance and participant survey data, and upload privacy policies and liability waivers in ILPTH **OR** send to Joan Fox at AgeOptions: joan.fox@ageoptions.org
 - If entering participant data, email Joan Fox at AgeOptions to advise all data has been entered: joan.fox@ageoptions.org
 - AgeOptions will update class status to "complete" and process workshop reimbursement if applicable.

How to Sign Into your Leader/Provider Account Sign In button is located at the top right-hand corner on ILPTH website. www.ilpathwavstohealth.org Make a Referral For Healthcare Providers Contact Sian In Programs & Classes En Español About Find Classes Enter your email address and password. Sign in with your email address Email Addres C Keep me signed i Once signed in, you will be taken back to the home page. Make a Referral For Healthcare Providers For Class Leaders Contact Amanda Moudry If you look up to the upper right-hand corner where you signed in, it should now say your name. If you click on your name, 3 options come up: • Clicking on "My Profile" will take you to your participant portal. Programs & Classes En Españ Admin Clicking on your role ("leader" or "provider contact") will take you to the back end of the website- the ILPTH Dashboard.

How to Add a Class

- Sign into the ILPTH Dashboard. www.ilpathwaystohealth.org
- Click the "classes" tab. On the bottom of the page, click the green "add class" button.

Manage 0	lassi											
							Start Date	From	End Date Pro			
Program	Iber	x Provider Filter 🛩	x	testors	Filter v x Location	Filter w x	Start Date	To	x End Date To	×	Status Filb	w w 1
Language	Fiter	x Regular ~		undra	g Source Fil 👻 🛪							
Shaw 29	*	rètries									Search:	
Actions	10 11	Program	Provide	e 11	Region	Location	Start Date 17	End Date	Status	Longuage	Class Type	Funding Seu
Vev	97	A Matter of Balance	Humme	(Test	Norm	Online	02/02/2022	0.3/25/2022	Scheduled	English	Regular	
View	105	Tai Ji Quant Moving for Better Balance - Beginne	Humme	Test	Central Minnesota Council on Aging	Roo Landing	01/17/2022	04/06/2022	Scheduled	English	Regular	
View	99	Tar Ji Quart Moving for Better Balance - Beginne	Burnte	Test	None	Online	01/12/2022	04/06/2022	Scheduled	English	Regular	
View	98	Tai Ji Quan: Moving for Better Balance - Beginne	Humme	Test	Metropolitan Area Agency on Aging	Scooby Doo HQ	11/08/2021	11/29/2021	Scheduled	Greek	Regular	
View	90	Tal JI Quart: Moving for Better Balance - Beginne	Humme	Test.	None	Online	11/08/2021	11/29/2021	Cancelled	Greek	Regular	
Vev	96	A Matter of Balarice	Humme	Test	None	Online	11/03/2021	12/22/2021	InProgress	English	Regular	
View	89	A Matter of Balance	Humme	Test	Metropolitan Area Agency on Aging	Test Location	11/02/2021	12/02/2021	In/rogress	Somali	Regular	
View	35	Tal Ji Quant Moving for Better Balance - Beginne	Humme	Test	Nonz	Onling	10/11/2021	11/01/2021	Cancelled	English	Regular	
View	.93	Tai Ji Quan: Moving for Better Balance - Beginne	Нытразн	Test	Metropolitan Area Agency on Aging	Test Location	10/05/2021	12/23/2021	InProgress	English	Regular	
View	106	Tei Ji Quar: Moving for Better Balance - Beginne	Humme	Test	None	Online	08/16/2021	11/03/2021	Scheduled	English	Regular	
view	94	A Matter of Balance	Humme	Test	None	Online	07/14/2021	09/01/2021	PendingCompletion	English	Regular	
View	15	A Matter of Balance	Humme	1112	None	Unline	07/07/2021	08/25/2021	PendingCompletion	English	Regular	
View	27	A Matter of Balarice	Humme	7652	None	Online	05/21/2021	07/21/2021	PendingCompletion		Regular	

- You will then be taken to the "Create A Class" page.
- Fill in all required fields- class type, program, class leaders, workshop contact name, etc. If no cost, leave the cost "0."

To cap participant registration, enter "Maximum Participants."

eate Class			
sses / Create			
Fill out the form below to	create a Class.		
Class Type *			
Regular			
Provider *			
Please Select			
Program *			
Please Select			
Class Leader(s) *			
Please Select			

 Select location- select "Yes/No" if participants join in person and online. Virtual workshops- select "No" for "in-person" and "Yes for "online." There is an option to add the online class link. In-person workshops- Select "Yes" for "in-person" and "No for "online." Select a location from the existing location drop-down box.

If a location is not listed, email the Health Promotion Team at AgeOptions.

Please Select
Online Class Link
Virtual link to class
Call-in Phone Number
Call-in information

- Create the session schedule- select the days of the week the class will meet. Enter the number of times the class will meet (i.e., 6 times), how long the class will meet (i.e., 2.5 hrs.), and the date of the first class. If there is a class zero, DO NOT add it to the schedule (add it to public notes).
- If you want any notes displayed on website, enter notes under "Public Notes." Enter Class Zero Date in this section (if applicable).
- Enter any internal notes (ex. If there is a leader sub for the day).
- Click on generate schedule- this must be checked for the system to register the workshop.
- Once the schedule generates, click "Create" to finish. The class will then be searchable by the public through the ILPTH website.

How to View/Add a Participant

- Sign into the ILPTH Dashboard. www.ilpathwaystohealth.org
- Click the "classes" tab.
- Find the desired class, click "view" to access the class details.

Amanda Moudry		-								
	M	anage Classe	!S							
🏶 Home Page										_
🖻 Classes										
嶜 Participants		Program Filter		x	Provider Filter	\sim	x	Region Filter	~	x
		Status Filter	∨ ×	Lar	nguage Filter		x	Regular	~	×
Class Leaders		Show 25 🗸 er	ntries							
D Payers		Actions ID 🕼	Program				Pro	vider		Region
V Insurance Providers	(🕒 View 54	Take Charg	ge of You	ur Pain		Test	t Provider		Default
		🕑 View 53	Take Charg	ge of You	ur Health: Chronic Con	ditions	Test	t Provider		Default

- You will then be taken to the "Class Details" page.
- Scroll down until you see the participant section. A list of registered participants will be displayed.

Participants								+ Exq	port Participa	nts Info	+ Register A Nev	v Participant
Show 25 V	entries											
Registration Date	Participant ID	Attendance	First Name	Last Name	Email	Phone	Street Address	City	State	Zip Code	Emergency Contact Name	Emergenc Contact Phone Number
		14										
Feb 21, 2021 2:53 PM	JUTE60	0	Justin	тее	jtee@gmail.com	(708) 555- 5555	1048 Lake st	Hanover Park	IL	60133		

• To add a new participant, click "+Register a New Participant." Fill in the required fields.

Note: If you get a pop-up stating the user email is already registered, register the participant as an existing participant. Click "+Register an Existing Participant" and search by last name. Click the participant's name, verify info is correct and click "register participant." If you do not see the participant's name, email the Health Promotion Team at AgeOptions.

Registration Participant Attendance					
IT IT	e First Last Email Name Name	Phone Street Address City State Zi Address	e Emergency Emergency Special Contact Contact Accomodations Name Phone Number	Received Agreed Agreed to Notice to Insurance of Release Authorization Privacy of and Policy Liability Assignment of Benefits	DOB: 01/01/1900 Address: 0000 No Address Zip Code of Organization providing workshop Phone number: 999-999-9999

- On the bottom of the page, you will be asked to verify if the participant has or has not received the privacy policy notice.
- After you verify, click "register" to add the new participant to the class.

Participant has not re	
	cerved privacy policy note
O Participant has receiv	ed privacy policy notice
Notice of Liability Ag	reement
Participant has not re	ceived Liability Agreemen
O Participant has receiv	ed Liability Agreement
Promo Code	
\frown	

How to Enter Participant Attendance

- Sign into the ILPTH Dashboard. www.ilpathwaystohealth.org
- Click the "classes" tab.
- Find the desired class, click "view" to access the class details.

manda Moudry			
	Manage Classes		
Home Page	-		
Classes			
Participants	Program Filter x Provider Filter v x	Region Filter 🗸 🗸	x
	Status Filter 🗸 X Language Filter X	Regular 🗸	×
Class Leaders	Show 25 🗸 entries		
Payers	Actions ID 11 Program 11 Prov	vider 🎝	Region
Insurance Providers	View 54 Take Charge of Your Pain Test	t Provider	Defaul
	View 53 Take Charge of Your Health: Chronic Conditions Test	t Provider	Default

- You will then be taken to the "Class Details" page.
- Scroll down until you see the participant section and click the name of the participant.
 Note: If you do not see the participant listed, you will need to register the participant first.

articipants								+ Exp	port Participa	nts Info	Register A Nev	v Participant	 Register An Existin 	g Participant	Expor	t to Excel
how 25 🗸	entries												Sea	rch:		
Registration Date	Participant ID	Attendance	First Name	Last Name	Email	Phone	Street Address	City	State	Zip Code	Emergency Contact Name	Emergency Contact Phone Number	Special Accomodations	Received Notice of Privacy Policy	Agreed to Release of Liability	Agreed Insurat Author and Assignt of Bend
Feb 21, 2021 2:53 PM	JUTE60	0	Justin	Tee	jtee@gmail.com	(708) 555- 5555	1048 Lake st	Hanover Park	IL	60133				No	Yes	No
May 24, 2022 10:37 AM	SAGE0	0	Sara	Geri		(999) 999- 9999	0000 No Address	Oak Park	IL	60301				Yes	Yes	No
Dec 23, 2021 10:38 AM	CHBRO	1	Charlie	Brown			123 Candy Cane Ln	Lyons	IL	60534				No	No	No
(•

• You will then be taken to the participant screen.

The attendance record can be documented at the bottom of the participant's record. Check the box next to each session the participant attended. If participant did not attend, check "Did Not Attend."

Attendance					Select all session
Thu, Jan 6 🛃 8:00a	Thu, Jan 13 8:00a	Thu, Jan 20 8:00a	Thu, Jan 27 8:00a	Thu, Feb 3 8:00a	Thu, Feb 10 8:00a
Thu, Feb 17 8:00a	Thu, Feb 24 8:00a	Thu, Mar 10 8:00a	Thu, Mar 17 8:00a		
Did Not Attend					
Update Cancel					

• Click "Update" at the bottom of the page when complete.

How to Enter Participant Survey Data (for paper or fillable PDF surveys that were collected)

- Sign into the ILPTH Dashboard. www.ilpathwaystohealth.org
- Click the "classes" tab.

Pre Survey

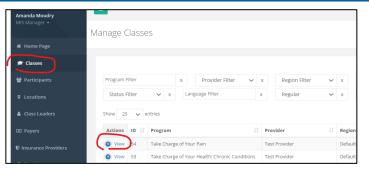
Post Survey

Attendance Thu, Jan 6

Thu, Feb 17

8:00a

• Find the desired class, click "view" to access the class details.



- You will then be taken to the "Class Details" page.
- Scroll down until you see the participant section and click the name of the participant.
 Note: If you do not see the participant listed, you will need to register the participant first.

Attendance														
											Sea	rch:		
	First Name	Last Name	Email	Phone	Street Address	City	State ↓↑	Zip Code	Emergency Contact Name	Emergency Contact Phone Number	Special Accomodations	Received Notice of Privacy Policy	Agreed to Release of Liability	Agree Insura Autho and Assign of Ben
0	Justin	Тее	jtee@gmail.com	(708) 555- 5555	1048 Lake st	Hanover Park	IL	60133				No	Yes	No
0	Sara	Geri		(999) 999- 9999	0000 No Address	Oak Park	IL	60301				Yes	Yes	No
1	Charlie	Brown			123 Candy Cane Ln	Lyons	IL	60534				No	No	No
	0	0 Justin 0 Sara	0 Justin Tee 0 Sara Geri	0 Justin Tee Jtee@gmail.com 0 Sara Gerl	0 Justin Tee Jtee@gmail.com (708) 555- 5555 0 Sara Geri (999) 999- 9999	0 Justin Tee Jtee@gmall.com (708) 555 1048 Lake 5555 0 Sara Geri (999) 999- Address (999) 999- Address 1 Charlie Brown 123 Candy	0 Justin Tee Itee@gmail.com (708) 555- 5335 1048 Lake st Hanover Park 0 Sara Geri (999) 999- 9999 0000 No 9999 Ook 9999 Ook 2010 Oak 1 Charlie Brown 123 Candy Lyons	0 Justin Tee Jtee@gmail.com (708) 555- 5555 1048 Lake st Hanover Park L 0 Sara Geri (999) 999- 9999 Address Park L 1 Charlie Brown 123 Candy Lyons L	0 Justin Tee Itee@gmail.com (708) 555- 5335 1048 Lake st Hanover IL 60133 0 Sara Geri (999) 999- 9999 0000 No Oak IL 60133 1 Charlie Brown 123 Candy Lyons IL 60334	If If<	It It<	If If If If If If If If Number 0 Justin Te Itee@gmail.com C080,555 1048 Lake Hanover If 6133 Cent Fee 0 Sara Gerl Cent g99999 Codorso Oake Park If 6034 Cent Fee 1 Charle Brown L2 <candy< td=""> Lyons IL 6034 Cent Fee</candy<>	It It It It It It It It It Number Prior 0	It <

• You will then be taken to the participant screen. On the participant screen, click on "Pre-Survey" and/or "Post-Survey" and fill in the data.

	Pre Survey	
	1) How did you hear about this class?	Please Select
	2) Did your doctor, nurse, physical therapist or other health care provider suggest you take this program?	Please Select
[3) From what health system do you receive your primary healthcare care services?	Please Select
	4) How old are you today?	

• Click "Update" at the bottom of the page when complete.

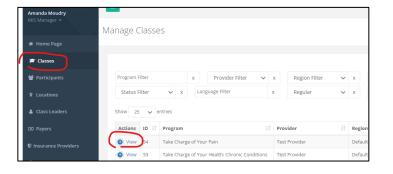
Thu, Jan 13

Thu, Feb 24

8:00a

How to Upload Participant Privacy Policy/ Waiver

- Scan each individual participant privacy policies and liability waiver to your computer.
 Note: If you do not want to upload each individual form, you can send the forms to Joan Fox at AgeOptions: joan.fox@ageoptions.org
- Sign into the ILPTH Dashboard. www.ilpathwaystohealth.org
- Click the "classes" tab.
- Find the desired class, click "view" to access the class details.



- You will then be taken to the "Class Details" page.
- Scroll down until you see the participant section.
- Click the name of the participant. **Note:** *If you do not see the participant listed, you will need to register the participant first.*

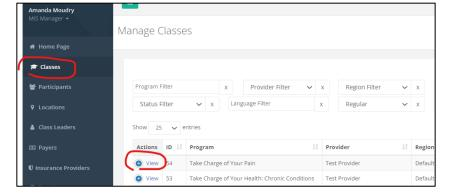
rticipants								+ E	xport Participa	ants Info	+ Register A Nev	v Participant	 Register An Existin 	ig Participant	Expor	t to Exce
how 25 🗸	entries												Sea	rch:		
Registration Date	Participant ID	Attendance	First Name	Last Name	Email	Phone	Street Address	City	State	Zip Code	Emergency Contact Name	Emergency Contact Phone Number	Special Accomodations	Received Notice of Privacy Policy	Agreed to Release of Liability	Agree Insura Autho and Assign of Ber
Feb 21, 2021 2:53 PM	JUTE60	•	Justin	Tee	jtee@gmail.com	(708) 555- 5555	1048 Lake st	Hanover Park		60133				No	Yes	No
May 24, 2022 10:37 AM	SAGE0	0	Sara	Geri		(999) 999- 9999	0000 No Address	Oak Park	IL	60301				Yes	Yes	No
Dec 23, 2021 10:38 AM	CHBRO	1	Charlie	Brown			123 Candy Cane Ln	Lyons	IL	60534				No	No	No
4			1													

- You will then be taken to the participant screen.
- To upload the forms, click on the "upload" button located near the top of the participant's record.
- Upload each file.
- Click "Update" at the bottom of the page when complete.

Status: Active	Participant ID: JUTE00
First Name: Justin	IL Pathways to Health ID: 7
Last Name: Tee	Date of Birth: 2/15/1960
Job Title:	Emergency Contact Name:
Email Address: jtee@gmail.com	Emergency Contact Phone:
Phone Number: (708) 555-5555	Special Accomodations:
Address Line 1: 1048 Lake st	Plan Name: Aetna Medicare
Address Line 2:	Group Number:
City: Hanover Park	Member Number:
State: IL	Healthcare System: Acadia Healthcare
ZIP Code: 60133	Opt Out Of Automated Emails:
Region:	Wellness Communication:
Privacy Policy Consent	
participant-7-privacy-policy-convent-formupg	
Upload Privacy Policy Consent Upload (Browse)	
Walver of Liability Documentation	
Upload signed Release and Waiver of Liability Agreement	ad (Browse)

How to Edit a Workshop

- Sign into the ILPTH Dashboard. www.ilpathwaystohealth.org
- Click the "classes" tab.
- Find the desired class, click "view" to access the class details.



- You will then be taken to the "Class Details" page.
- In the upper right-hand corner, click "Edit."

Class Details				
Classes / Class Details				
				()
Basic Information			to Del	ete 🖋 Edit 🛛 🖉 Cancel
Id:	54	Status:	© Scheduled	\sim
Program:	Take Charge of Your Pain	Paid:		
Provider:	Test Provider	Region:	Default Region	
Location:	Online	Funding Source:		
Virtual Link:		Cost:	\$0	
Created On:	Wednesday, March 1, 2023	Language:	English	
Start Date:		Registered Participants:	0/10	
End Date:	Monday, May 22, 2023	Registration Contact:	Joan Fox	
			∑ joan@123.com \$4(555) 555-5555	

• You will then be taken to the "Edit Class" page. Edit all relevant information.

Provider * : Test Provider	
Program : Take Charge of Your Pain	
Class Leader(s) *	
× Bob Smith × Test ProviderContact	
Funding Source	
Please Select	
Can participants join this class in-person?	Yes No
Can participants join this class online?	Yes No
Can participants call in to this class?	Yes No

• Click "Update" at the bottom of the page when complete.